





08/17/2020

THEME: PATTERNS


ADAPTIVE TAKE-HOME STORYTIME

CORONA ADAPTIVE

- The City of Corona Adaptive program is proud to offer a variety of recreational, educational, social, and creative activities for those 16 years and older with developmental disabilities.
- Adaptive Storytime is designed for teens and adults with special needs.
 This bimonthly storytime encourages participants to practice core life skills while enjoying a variety of stories, crafts, music, and social activities. Families and caretakers are encouraged to participate.

STORYTIME

Join Miss Ashley for



Pete the Cat and the Missing Cupcakes
by Kimberly and James
Dean



One is a Pinata
A Book of
Numbers
by Roseanne

Greenfield Thong

ACTIVITIES



PATTERN WORKSHEETS

What's next? Is this a pattern?
Create your own pattern for
others to decipher!
Enjoy practicing patterns with

four worksheets.

COLORING PAGES

Get creative!



FOLLOW THE PATTERN!

Skill(s):

The skills being focused on today are recognizing patterns. These skills are used to examine two or more details, ideas, or situations to discover patterns.

Need:

- Provided worksheets
- Optional: Printer to print the worksheets
- Optional: Writing utensil to circle on printed worksheets.

Instructions:

- 1. Look at one worksheet at a time.
- Go through each box and answer the question.Be careful! Each box will ask a different comparison question.
- 3. LEVEL UP to the next worksheet.

GO FURTHER! Using the blank page provided create your own pattern for a family or friend to try to decipher! Share it with us at Ashley. Arias@CoronaCA.gov.

HELPFUL INTERNET LINKS

Find more storytime and program activity packets @ www.CoronaCA.gov/VirtualLaRS

Helpful Library Links:


Links that direct you to the Corona Public Library's webpage, Library's Calendar of Events, and the Library and Recreation's YouTube channel.


- www.coronaca.gov/library
- https://www.coronaca.gov/about-us/library-calendar
- https://www.youtube.com/user/coronapublib

Links used in this week's Adaptive Storytime:

Storytime: https://youtu.be/yINP9Shxc6A








LEVEL 1

Spot the pattern and then fill in the missing patterns.

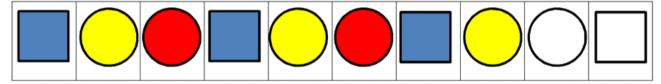
1) Finish off the next 2 faces in the pattern



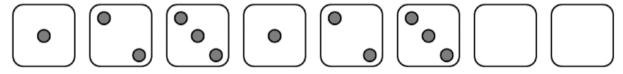
2) Write the next 3 numbers in this pattern.

1	2	3	4	1	2	3	4	1	2	3	4		
											_		


3) Shade the last 2 shapes to finish the pattern.



4) Complete the last 2 dice patterns.



5) Shade the last 3 patterns.




6) Write in the last 2 letters

	V	V	 7	V	· V	7	V	
	Λ	ľ	 	· ^	T	L	· ^	
- 1				ı - -			ı	I

LEVEL 2


Look at the pattern in the left column, circle the color that comes next



LEVEL 3

Color by Number!

- 1. Blue
- 5. Yellow
- 2. Brown
- 6. Orange
- 3. Purple
- 7. Grey
- 4. Red
- 9. Black



GO FURTHER

CREATE YOUR OWN SET OF PATTERNS FOR FRIENDS AND FAMILY TO TRY TO SOLVE!